



Sustainability Report

Global Ex. Tobacco Equities Q1 2025

Sustainable Philosophy

Core Beliefs

Our active approach to the stewardship of investments ensures sustainability commitments

We emphasize active ownership to influence positive change and progress

The integration of sustainability factors is key to our longterm investment research process

Prioritising pro-active engagement rather than excluding and divesting

Investing responsibly is aligned with superior risk-adjusted long-term returns

Our actions

Engaging directly with and voting on investee companies

Researching sustainability factors is fully integrated into our overall investment approach

Materiality ensures that we prioritise what matters most

Extensive screening to ensure norm-based alignment

C WorldWide Global ex. Tobacco Equities

Quarterly Comments

It is striking how quickly the more established world order is being disrupted in 2025. Exactly three years ago, in Q1 2022, we wrote, similarly, that more events had taking place over the quarter than in decades. That is indeed the case once again.

Three years ago, Russia had just invaded Ukraine, energy prices were sky high and talks in the sustainable investment industry started to emerge on accepting weapon investments as a reasonable mean of supporting peace and justice.

The EU launched its REPowerEU to cut dependency on Russian fossil fuels with a focus on diversification of supply and a rapid renewable rollout. This was followed up in February 2025 by the Clean Industrial Deal that aims to boost industrial competitiveness while accelerating decarbonisation with a focus on clean tech leadership, industrial innovation, and low-carbon manufacturing.

As for the weapons discussions, this has since only accelerated. Both in regard to that Europe should be ready to defend itself, as well as that more institutional investors are loosening restrictions on defence in investment guidelines. In March 2025, EU presented ReArm Europe, now known as Readiness 2030, a strategy to enhance the EU's military capabilities by mobilising up to EUR 800 bn in response to geopolitical threats, notably to reduce reliance on external allies and strengthen its defence infrastructure.

Another area of focus the last quarter has been financial institutions' commitment to global climate initiatives, specifically net zero initiatives such as Net Zero Asset Managers (NZAM) and Net Zero Banking Alliance (NZBA), or rather lack of commitment. We have witnessed a significant scaling back, in particular from US-based institutions, but also Japanese, that are leaving the initiatives with the reason of heavy administrative burdens, but is highly likely more a response to the new political environment in the US.

We do not foresee any update to the NZAM initiative until summer 2025, but thus far remain as signatories to support the necessary global decarbonization and remain pragmatic in our approach to engage and assess investee companies.

But climate and sustainability matters are also moving within the EU. In February 2025, the EU announced its Simplification Omnibus Package to loosen the reporting and disclosure burden of the otherwise very ambitious requirements in the EU Green Deal, specifically elements within the EU Taxonomy, the Corporate Sustainability Reporting Directive (CSRD) and the Corporate Sustainability Due Diligence Directive (CSDDD), respectively, where the requirements are now changed to only include large corporates and direct suppliers, as well as postponing reporting deadlines by two years. Although we



Investment Screenings

Sanctions Screenings

All investments are screened against Refinitiv World-Check sanctions-screening covering all known sanction bodies

Norms-Based Global Standards Screenings

Convention Breach screenings, compliance with UN Global Compact Principles, OECD Guidelines for Multinational Enterprises and the UN Guiding Principles on Business and Human Rights

Investment Exclusions

None of the companies within the portfolio exceeds a certain level of involvement in the activities specified:

- o% Controversial Weapons
- 5% Small Arms, assault weapons
- 5% Small Arms, small arms or key components to small arms
- 5% Tobacco Products

agree that revisions were required, they should have been implemented earlier on.

The most recent round of rising tariffs initiated by the US are not only disrupting global trade but could also slow the expansion of renewables. As protectionist policies and economic priorities shift, international cooperation on climate action could weaken.

In the EU specifically, there is now a significant political focus on industrialization through rearmament. The additional focus on deficit-financed defence spending will likely exert downward pressure on public spending on the green transition.

Nevertheless, despite all the geopolitical and financial initiatives taking place, we continue to view our active public equity investments in a sustainable, longer-term perspective and remain focused on companies with more structural thematic tailwinds.

Portfolio Changes

Republic Services

Republic Services (RSG) is a leading U.S. waste management company with a strong and growing sustainability profile. As the second-largest player in the industry, RSG plays a pivotal role in advancing environmental stewardship through investments in Waste-to-Energy (WTE), Renewable Natural Gas (RNG), and new technologies that support waste diversion and energy generation. ESG is not a tick-the-box exercise for RSG—regulatory developments like Canada's Extended Producer Responsibility (EPR) provide opportunities to increase pricing and margins while driving sustainable outcomes. Our LISA assessment highlights several strengths: the company has set Science-Based Targets for scope 1 and 2 emissions, approved by SBTi, and reports in line with TCFD. Socially, RSG demonstrates strong commitments, though we see the transition to more automated processes as an area requiring greater focus on employee upskilling and fair workforce transitions. Governance is a clear strength, with sustainability included in executive compensation and thirdparty assessments of fair pay. Looking ahead, RSG has a strong opportunity to further lead the sector by continuing to enhance its approach to GHG emissions, hazardous waste management, and transparency in sustainability performance measurement.

Progressive

Progressive (PGR) is a leading auto insurance provider that benefits from a concentrated industry structure, a shift toward direct sales, and the ability to price risk more effectively than competitors, enabling sustainable and profitable growth. The company markets its policies through independent insurance agencies in the US and Canada and directly via the internet and telephone, with



premiums split roughly equally between agent and direct channels. PGR's leadership team has decades of experience, maintains disciplined underwriting practices, and drives leading industry innovation.

From a sustainability perspective, Progressive has demonstrated strong management of key ESG risks, particularly around data privacy, cybersecurity, and business ethics—areas that are increasingly material in a digital-first insurance model. These risks are well recognized by the company and present an opportunity to further strengthen stakeholder trust through continued investment in secure technologies, ethical governance, and transparent practices. While environmental risks are less prominent due to the nature of the business, Progressive's social and governance performance, particularly its responsible data use and strong ethical foundations, form the core of its sustainability profile.

AstraZeneca

AstraZeneca (AZN) is a leading global biopharmaceutical company specialising in oncology, cardiovascular, renal & metabolism (CVRM), and respiratory & immunology (R&I). The company has a leading oncology franchise with key products like Tagrisso, Lynparza, and Imfinzi. Additionally, its pipeline includes promising therapies in antibody-drug conjugates (ADC), immuno-oncology, and metabolic diseases, reinforcing its long-term growth potential. AZN's robust and diverse pipeline, expanding therapeutic reach, and commitment to innovation position it ahead of many peers, making it a compelling stable compounder and long-term investment.

From a sustainability perspective, AstraZeneca's innovation-driven business model supports positive health outcomes, which is a key component of its broader social impact. While not without challenges, the company's strong pipeline and therapeutic breadth contribute to addressing critical global health needs. Our sustainability assessment reflects a company with solid fundamentals and a business model aligned with long-term health priorities. Key ESG risks include regulatory uncertainty in China and drug pricing pressure in the US. While these present ongoing challenges, AstraZeneca's market strength and continued investment in scientific innovation help position it to navigate these issues. Overall, AstraZeneca's sustainability profile is supported by its contribution to public health, though continued focus on regulatory risk management and access to medicines remains important.

Direct Engagements

We met with several of the investee companies during the last quarter, including Assa Abloy, Epiroc, HDFC Bank, Linde, Nestlé, NextEra Energy, Procter & Gamble, and Thermo Fisher Scientific. Below are highlighted selected key aspects of these meetings.

Assa Abloy

We met with Assa Abloy two times during the quarter. First, we participated in Assa Abloy's sustainability seminar where the company provided a thorough



update on its sustainability strategy, targets and progress. Presentations included an update from the executive team including both the CEO and CFO. Like many of the established capital goods companies in the Nordics, sustainability is embedded throughout the company and its value chain. One of the company's key developments that supports the environmental part of its strategy is the 'ecoLOGIC' door system that uses smart technology, including current weather and AI to manage automatic door openings in stores. This reduces energy costs for heating and cooling but also helps extend the expected lifespan of the automatic doors. As for social matters, Assa Abloy addressed the challenges involved with bringing down the injury lost day rate, which in the 5-year period since 2019 only declined 2% whereas the target is 33% from the 2019 baseline. Actions include systematic training throughout the organisation and especially in new acquisitions with initiatives and awareness campaigns to reduce the injury rate.

Second, we met the CFO in Stockholm. We discussed governance matters and incentive programs as the current structure is that the CEO and management are compensated on different metrics (CEO on EPS) and (rest of management on other things including sustainability). Unfortunately, the CFO's responses where unsatisfactory and evasive. Appropriately, the AGM season has just started in Sweden, and we will consider our support to the remuneration report in detail before we cast our votes.

NextEra Energy

We met with NextEra Energy (NEE) two times during the quarter. In February, we met through the engagement group in Climate Action 100+ (CA100+) which we are part of. The topics for the meeting were to discuss the recent sustainability report released by NEE and matters for future development. Specifically, we discussed sustainability accountability, the organisational structure and controls in place. Furthermore, we discussed areas of suggested improvements of disclosure that NEE was keen to take back an continue to work with. Lastly, we discussed the company's stand on a just transition, which lacks disclosure compared to peers.

In March, we met NEE at their headquarter in Florida to get an update on the business and potential impact of the new US administration. NextEra Energy is accelerating its clean energy strategy as US power demand is projected to grow 38% over the next 20 years, largely driven by data centers and industrial expansion. The company expects renewable energy growth to double and storage capacity to triple by 2030. Solar, wind, and battery storage are central to its sustainability efforts, offering strong returns and grid resilience. Gas remains necessary for baseload, but new builds are costly and slow, reinforcing the shift toward renewables. Offshore wind has been avoided due to poor risk-return dynamics. Battery technology improvements now allow 4-hour storage to cover 70% of dispatchable hours. With secured tax credits under the Inflation Reduction Act through 2029, NEE is advancing a resilient, low-carbon energy portfolio aligned with future demand.



Thermo Fisher Scientific

Thermo Fisher Scientific (TMO) visited us in Copenhagen to provide an update to the business and expected impact from the newly appointed US administration. TMO is ahead of schedule on its net-zero emissions targets and maintains a strong internal focus on diversity and inclusion, with leadership drawing from diverse, blue-collar backgrounds that reinforce its social commitment. Sustainability is deeply embedded in client expectations and remains a core pillar across business units, particularly in environmentally driven markets like water and air testing and next-generation battery production.

In parallel, the company is actively responding to regulatory and policy shifts under the current U.S. administration. The Inflation Reduction Act (IRA) has notably impacted pharmaceutical demand, prompting clients to recalibrate their capital allocation strategies, which in turn has moderated growth in related segments. Additionally, changes in National Institutes of Health (NIH) funding and academic research budgets could lead to a more targeted, outcomes-based research environment. While this may reduce some blue-sky innovation, TMO sees ongoing demand for capital equipment and consumables, though with potential pressure on academic revenues, particularly the U.S. component that represents around 7–8% of total revenue.

Geopolitical and ethical considerations are also front of mind, especially concerning operations in China. In response to concerns about potential misuse of genetic analysis technologies, a still active engagement case with Sustainalytics, TMO has ceased third-party distribution. In addition, TMO has taken direct control of sales, and implemented human rights due diligence protocols—including independent auditing—to ensure ethical use of its products. Sales to sensitive regions like Tibet have been halted, and the company is reviewing the future of low-volume but high-risk segments.

Proxy Voting

Novo Nordisk

We opposed a shareholder proposal regarding collective agreements for contracted employees, aligning with Glass Lewis recommendations.

The proposal was submitted in the context of several workplace incidents in 2024, including multiple fires at company facilities and issues related to foreign workers lacking appropriate permits. Additionally, the Danish Working Environment Authority identified life-threatening conditions at the Kalundborg site.

In response, Novo Nordisk has implemented a series of measures aimed at strengthening workplace safety and contractor oversight. These include enhanced protocols for work permits, improved emergency procedures, and the introduction of new safety targets. Notably, a safety KPI set to take effect in



2025 will broaden the scope of reported accidents and investigations, targeting 10 high-risk hazards such as working at heights and hot work.

We believe these actions demonstrate the company's serious commitment to worker safety and rights. Given the company's proactive response and its evolving framework to address the identified risks, we did not find additional shareholder intervention warranted at this stage.

Bank Central Asia

We opposed the management proposal regarding Directors' and Commissioners' fees, aligning with Glass Lewis recommendations.

As noted by Glass Lewis, the proposed variable remuneration significantly exceeds the fixed salaries and allowances paid to commissioners. The company has not provided a sufficient rationale for this level of additional compensation. We are particularly concerned about the potential impact such high variable pay may have on the independence of commissioners, especially independent commissioners.

This concern is heightened by the fact that two of the company's three independent commissioners have served on the Board for over 20 years, raising questions about sustained independence. We believe the company should enhance transparency by disclosing the structure and justification of variable pay, particularly for independent commissioners.

Given these unresolved concerns, we maintained our position from previous years and voted against this proposal.

Visa Inc

In total, we voted on 17 shareholder and management proposals during the meeting.

We supported a shareholder proposal regarding a mandatory director resignation policy, aligning with Glass Lewis and voting against management. Although failed director elections are rare, we believe that implementing such a policy enhances shareholder influence and accountability. The proposal allows for a balanced approach ensuring that, in the rare event a director fails to receive majority support, shareholders have a meaningful voice, without automatically triggering a disruptive board departure. We found the proposal reasonable and ultimately beneficial to shareholders.

We opposed the management proposal on executive compensation, in line with Glass Lewis. Our concerns remain focused on the structure of both the shortand long-term incentive plans. The short-term incentive plan (STIP) continues to rely heavily on discretionary awards, granting the compensation committee considerable flexibility that may lead to payouts misaligned with company performance. Furthermore, the long-term incentive plan (LTIP) utilizes performance periods shorter than three years, which we believe fails to adequately encourage long-term strategic thinking or sustainable performance. We voted against the compensation program last year for similar reasons and maintained our stance this year due to the persistence of these issue.

C WORLDWIDE GLOBAL EQUITIES EX. TOBACCO

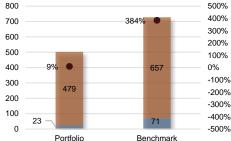
Sustainalytics Portfolio Risk Rating: Low

Benchmark: MSCI All Country World Index

só

्रष्ठी

Emissions Exposure & SDS (tCO2e)



Portfolio Benchmark Scope 1 & 2 Scope 3 • 2050 Target Paris Aligned (RHS)

The above graph summarises the portfolio's carbon footprint compared with the benchmark. The Sustainability Development Scenario (SDS) pathway on the right-hand side of the graph is fully aligned with the Paris Agreement. The graph indicates whether the portfolio and benchmark are expected to over-/undershoot against the allocated carbon budget until 2050.

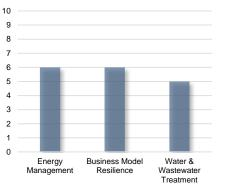
Source: ISS Data Desk (Climate Assessment). Based on a portfolio Value of 1,000,000 USD. Portfolio as of 31st of March 2025

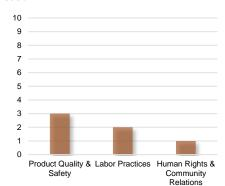
Social

Portfolio

Benchmark

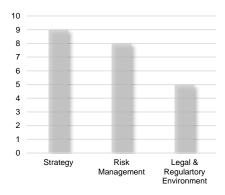
Direct Engagement Topics Environment





Governance

NoTarge



Total direct company engagements for the portfolio: 11

Throughout the quarter, we conducted several direct engagements with the portfolio companies. Our ESG engagements have most often incorporated an aspect of each subject E, S, and G. The above graphs show the top three engagement topics within environmental, social and governance aspects. There are several sub-topics within each category that can overlap within one engagement.

Collective Engagement Advanced Stage of

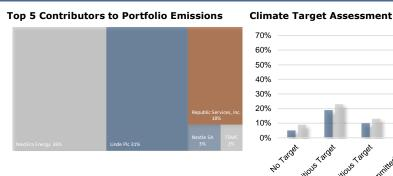


Proxy Voting		
Meetings Voted	100%	7
Proposals Voted	100%	100
Proposal Voted Against Manage- ment	5%	5
	67%	Board Related
Proposal Categories (Top 3)	12%	Audit/Financials
	8%	Compensation

The above graph illustrates our collective engagements with Sustainalytics. The compa-We utilise proxy voting to emphasise the topics discussed with the investee companies in our ongoing engagement with them and to vote on key issues important to the nies are shown within what milestone they have reached thus far and rated according to their communication in relation to the specific engagement topic. governance of the investee companies. The table above shows key topics and how votes have been cast during the quarter.

Source: Glass Lewis Proxy Voting. Portfolio as of 31st of March 2025

Source: Sustainalytics. Portfolio as of 31st of March 2025 This is marketing material. This report has been prepared by C WorldWide Asset Management Fondsmaeglerselskab A/S (CWW AM). It is provided for information purposes only and does not constitute, and shall not be considered as, an offer, solicitation or invitation to engage in investment operations, as investment advice or as investment research. The report has thus not been prepared in accordance with legal requirements designed to promote the independence of investment research, and it is not subject to any prohibition on dealing ahead of the dissemination of investment research. Opinions expressed are current opinions only as of the date of the publication. The report has been prepared from sources CWW AM believes to be reliable and all reasonable precautions have been taken to ensure the correctness and accuracy of the information. However, the correctness and accuracy is not guaranteed and CWW AM accepts no liability for any errors or omissions. The report may not be reproduced or distributed, in whole or in part, without the prior written consent of CWW AM.



Carbon Intensity (tCO2e/mill. USD revenue)

Ambitious APProv com Hori Portfolio Benchmark The above graph shows how many of the companies in

the portfolio have set climate targets and how ambitious these are. Having ambitious targets, being committed to Science-Based Targets (SBT) or having approved SBT shows close alignment with the Paris Agreement.

Disclaimers

EU: This is marketing material. This publication is prepared by C WorldWide Asset Management Fondsmaeglerselskab A/S. It is provided for information purposes only and does not constitute, and shall not be considered as, an offer, solicitation or invitation to engage in investment operations, as investment advice or as investment research. The publication has thus not been prepared in accordance with legal requirements designed to promote the independence of investment research, and it is not subject to any prohibition on dealing ahead of the dissemination of investment research. Opinions expressed are current opinions only as of the date of the publication. The publication has been prepared from sources C WorldWide Asset Management Fondsmaeglerselskab A/S believes to be reliable and all reasonable precautions have been taken to ensure the correctness and accuracy of the information. However, the correctness and accuracy is not guaranteed and C WorldWide Asset Management Fondsmaeglerselskab A/S accepts no liability for any errors or omissions. The publication may not be reproduced or distributed, in whole or in part, without the prior written consent of C WorldWide Asset Management Fondsmaeglerselskab A/S. Past performance does not indicate future performance.

US: This is marketing material. This publication has been prepared by C WorldWide Asset Management Fondsmaeglerselskab A/S (CWW AM). CWW AM is a registered Danish investment firm located at Dampfaergevej 26, DK-2100 Copenhagen, Denmark. CWW AM's Danish company registration no is 78420510. CWW AM is registered with the SEC as an investment adviser with CRD no 173234. This publication is provided for information purposes only and does not constitute, and shall not be considered as, an offer, solicitation or invitation to engage in investment operations, as investment advice or as investment research. The publication has thus not been prepared in accordance with legal requirements designed to promote the independence of investment research, and it is not subject to any prohibition on dealing ahead of the dissemination of investment research.Opinions expressed are current opinions only as of the date of the publication. The publication has been prepared from sources CWW AM believes to be reliable and all reasonable precautions have been taken to ensure the correctness and accuracy of the information. However, the correctness and accuracy is not guaranteed and CWW AM accepts no liability for any errors or omissions. The publication may not be reproduced or distributed, in whole or in part, without the prior written consent of CWW AM. All figures are based on past performance. Past performance does not indicate future performance. The return may increase or decrease as a result of currency fluctations.

UK: This document has been prepared by C WorldWide Asset Management Fondsmaeglerselskab A/S (CWW AM). CWW AM is a focused asset manager registered as an investment firm with the Danish FSA. CWW AM is located at Dampfaergevej 26, DK-2100 Copenhagen, Denmark, CVR registration number 7842 0510. This document is directed at persons having professional experience of participating in unregulated schemes (investment professionals) and high net worth companies (as defined under art. 14 and 22 of the Financial Services and Markets Act 2000 (Promotion of Collective Investment Schemes) (Exemptions) Order 2001). The document and any investment or investment activity to which it relates is available only to such persons and will be engaged in only with such persons. Any other person should not rely or act on the statements made in this document. The content of this presentation is confidential, and redistribution or reproduction is prohibited. The presentation is provided for information purposes only and does not constitute, and shall not be considered as, an offer, solicitation or invitation to engage in investment operations as investment advice or as investment research. CWW AM is not responsible for the suitability of the information in the presentation. Opinions expressed are current opinions only as of the date of the presentation. The presentation has been prepared from resources CWW AM believes to be reliable and all reasonable precautions have been taken to ensure the correctness and accuracy of the information. However, the correctness and accuracy are not guaranteed and CWW AM accepts no liability for any errors or omissions. This presentation contains information on investments which does not constitute independent research. Accordingly, it is not subject to the protections afforded to independent research and CWW AM, and its employees may have dealt in the investments concerned. It is emphasized that past performance is no reliable indicator of future performance ant that the return on investments may vary as a result of currency fluctuations.

C WORLDWIDE ASSET MANAGEMENT FONDSMAEGLERSELSKAB A/S